

CITY OF NEW ORLEANS

BottomLineStat

December 2013 Reporting Period

www.nola.gov/opa

1

Revenue Analysis

- Parking Enforcement Collections
- · Photo Safety Collections
- EMS Collections
- Traffic Court
- Sales Taxes and Occupational License Revenues / Collections
- Property Taxes
- · Sanitation Fees Revenues / Collections

Capital Fund

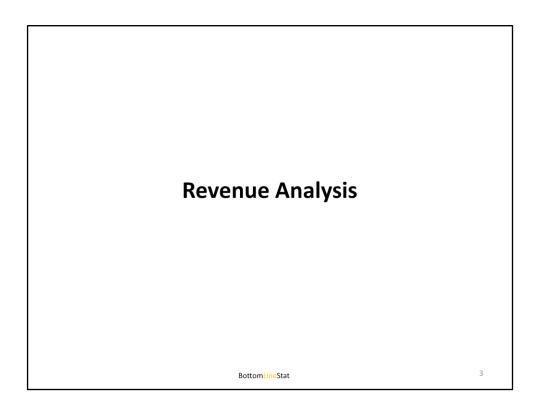
· Surplus Real Estate Sales

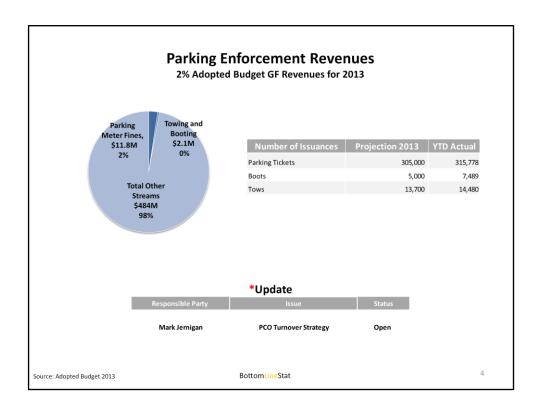
Expenditures

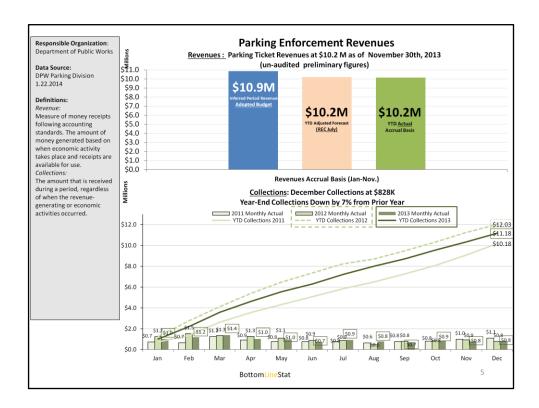
- Workers Comp Cost Analysis
- Health Care Cost Analysis
- Fuel Usage
- Utilities Expense and Usage (Entergy)

BottomLineStat

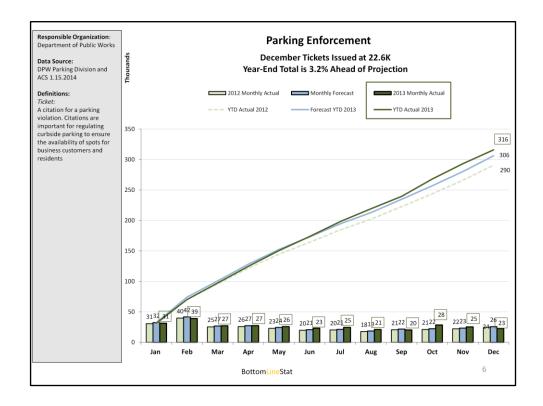
4



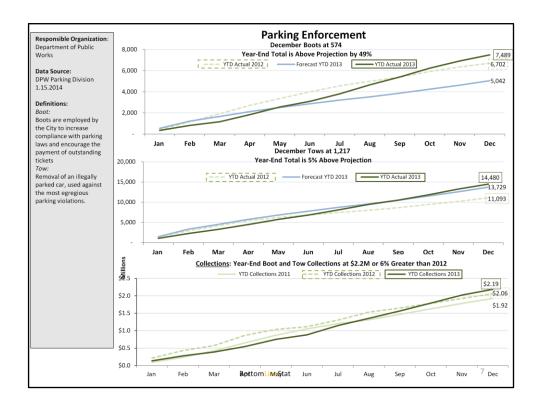




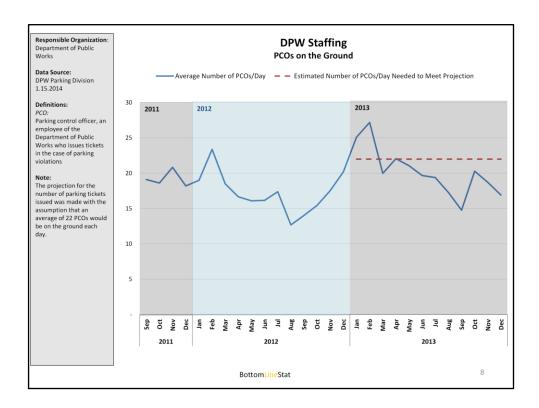
Despite having a higher rate of towing, booting, and ticket issuance from 2012, total collections are down. This is largely due to poor contractor performance.



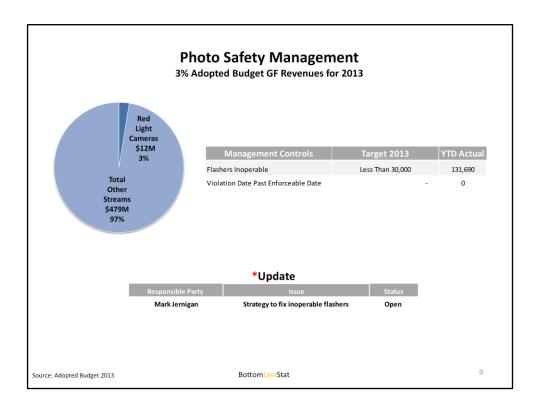
While ticket issuance is above both the projected level and 2012 issuance, the Department of Public Works (DPW) anticipates that issuance will trend downward in the first quarter of 2013 due to staffing and equipment shortages.

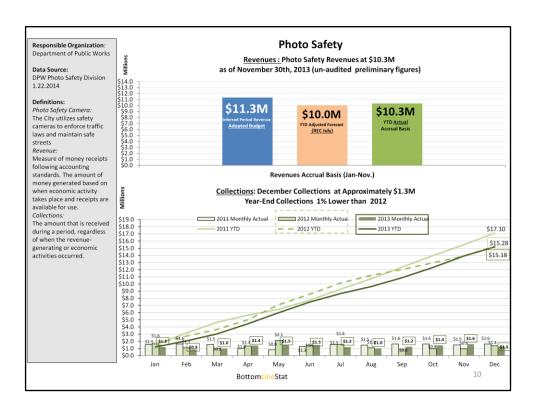


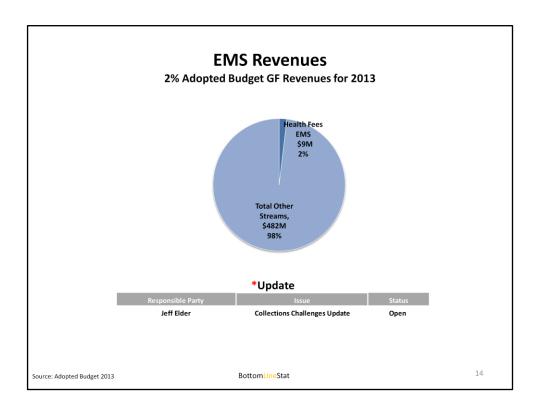
The rate of tows is up despite staffing shortages. DPW is currently training four new tow truck drivers and hopes to have three of those drivers fully trained and in the field by Mardi Gras.

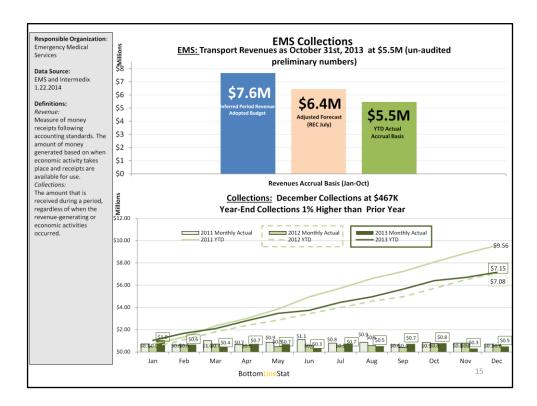


DPW is currently hiring and training PCOs, and hopes to have new recruits in the field by Mardi Gras. The PCO coordinator unexpectedly retired, which has required DPW to reorganize its leadership personnel in the parking division.







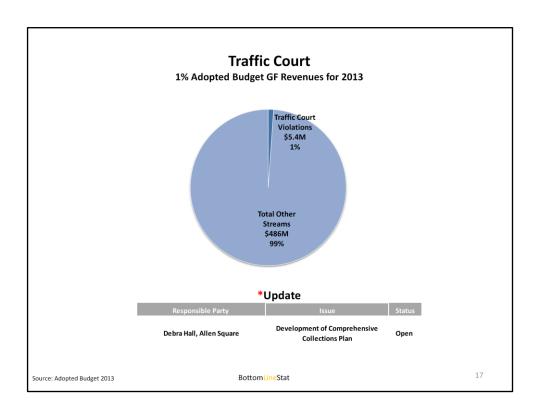


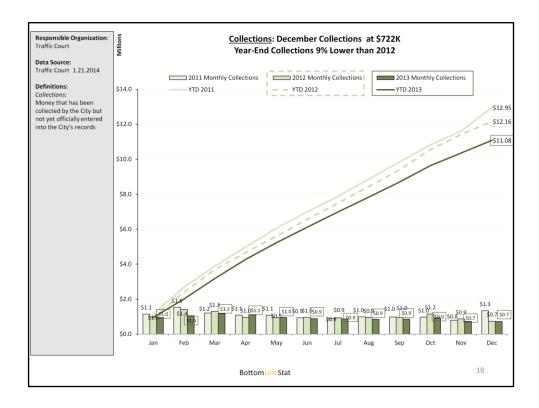
Emergency Medical Services continue to work with their new contractor, Intermedix, to transfer all data into the new contractor's systems.

EMS Vendor Transition Update

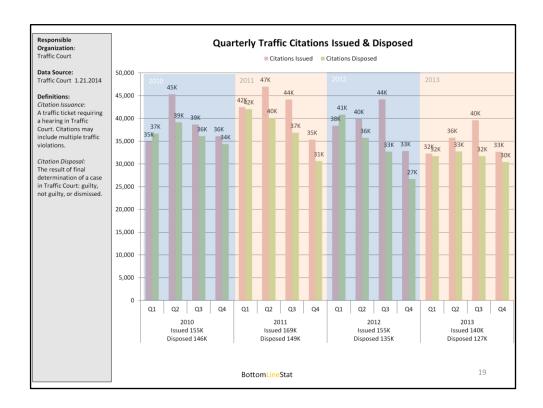
- EMS is currently switching from longtime vendor ACS/Xerox to Intermedix
- Monthly review calls are held to ensure smooth transition
- Additionally, Intermedix recently visited the City to conduct a quarterly inperson update. Highlights from visit:
 - o Client meeting in May
 - O City enhancing review process to expedite submission of billing data to Intermedix
 - o Intermedix providing City with standard form to aid in City's attempts to collect signatures required for Medicare billing
- Difficulties remain in dealing with ACS/Xerox to include:
 - Amendment to current agreement not returned to City which details account transfer date
 - o EOB's and remittance information not being relayed to Intermedix as agreed to
- City outstanding items:
 - o Provide attestation letter for Medicare Enrollment
 - Currently under review with Executive Counsel

EMS anticipates having all data from the previous contractor, ACS, to Intermedix by the end of January.

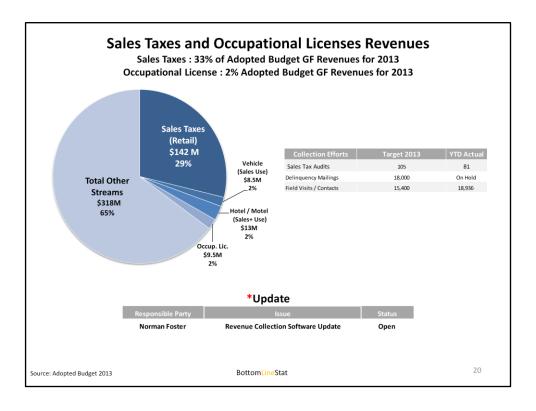


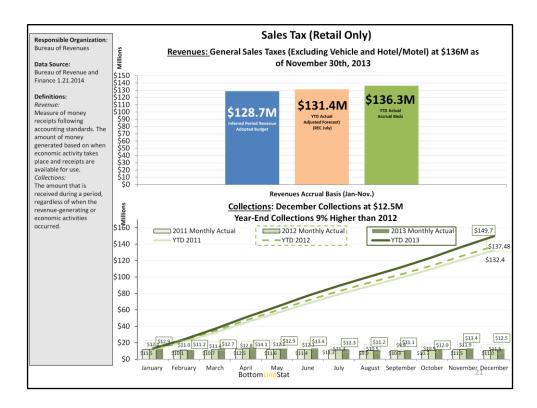


Collections are anticipated to increase once the Traffic Court has a new case management system in place. Traffic Court continues to work with the Department of Information Technology and Innovation on the case management system and anticipates that it will be complete between April and June.

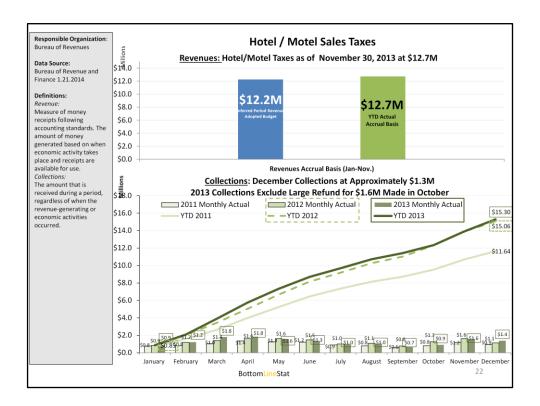


Traffic Court noted that most cases that are not disposed had a scheduled court date but the offender did not appear. The Chief Administrative Officer stressed the need to develop policies that will incur more rigorous penalties for individuals who do not appear in court.

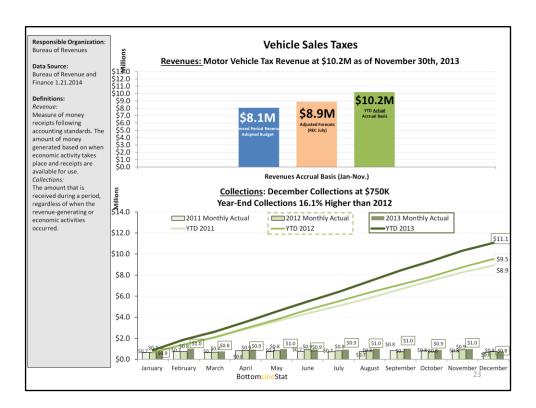


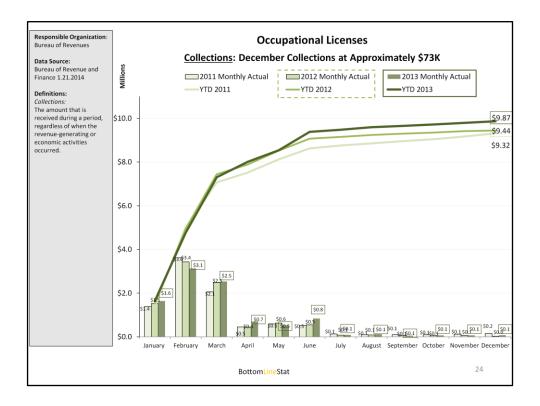


Sales tax revenues are largely up due to new businesses in New Orleans. The City Economist has made a preliminary projection for sales tax revenue in 2014 of \$147 million.

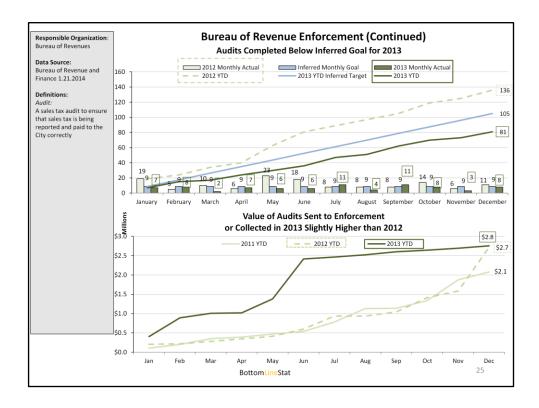


The refund is due to a hotel that had been paying taxes to the City that should have gone to the State.

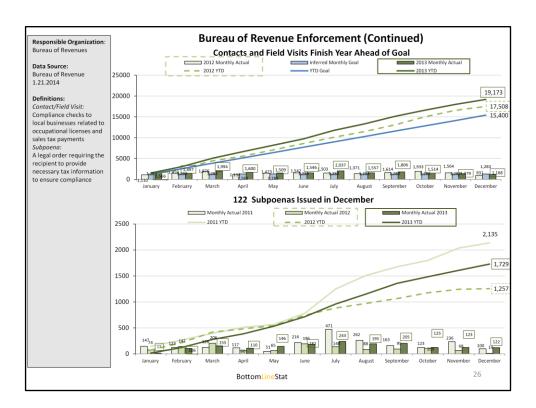


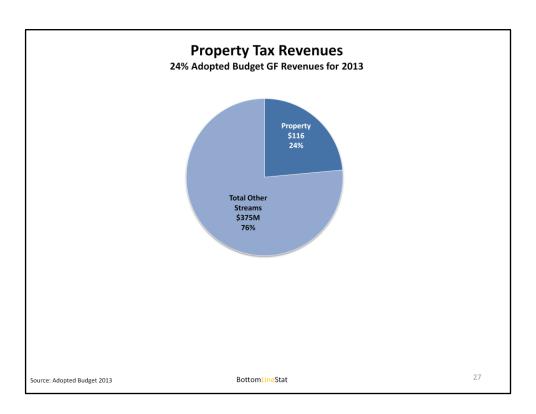


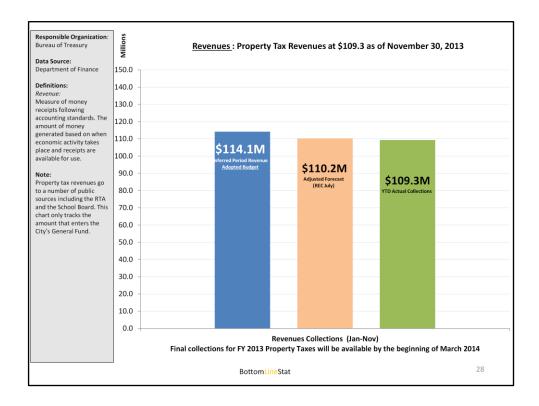
As with sales tax revenues, the increase in occupational license tax collections is an indicator of the increasing number of businesses in New Orleans and existing businesses making higher revenues.



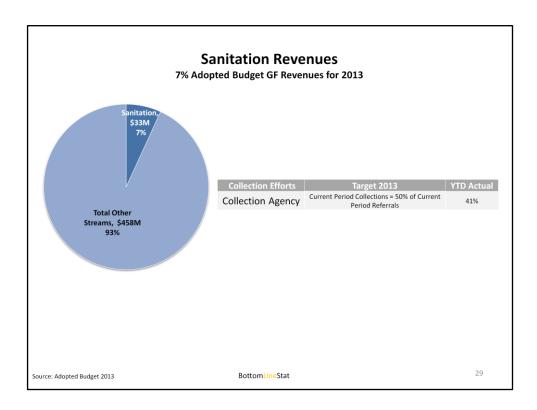
The decrease in audits completed during the year is partially a function of high turnover of auditors, many of whom have gone on to work in other City departments.

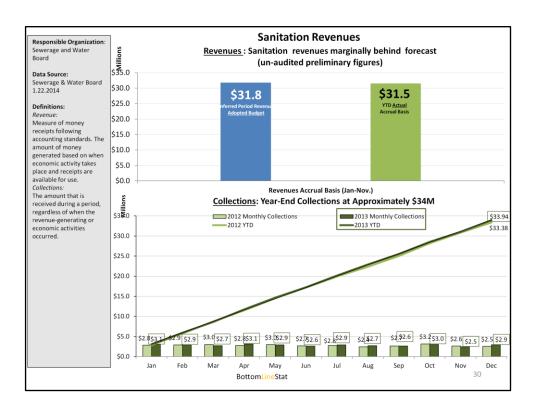


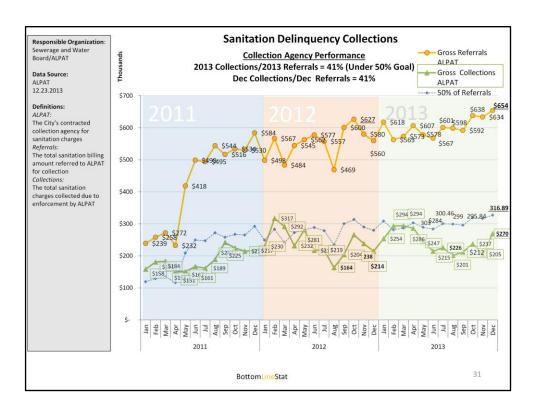


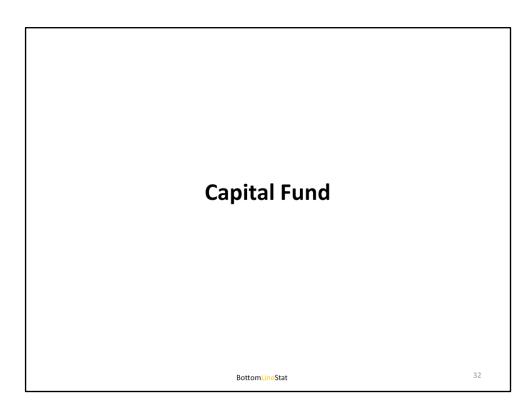


Because of the schedule used for property tax collection, final revenues will not be known until March.



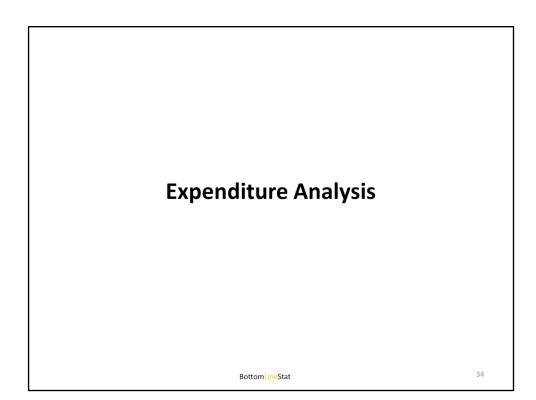






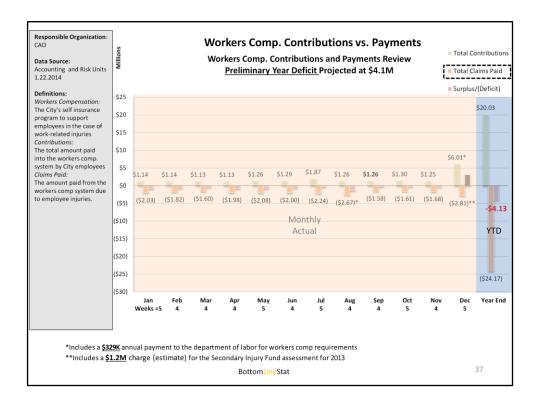
Responsible Organization: Real Estate and Records	Sale of Surplus Properties						
Data Source: Capital Projects, Real	Sales from December 13 Auction						
Estate and Records	Property	Amount of Sale					
Definitions: Surplus Properties: Properties that no longer serve a regular function to the City and are sent to sale	2552 St. Philip St.	\$175,000					
	801 Rosedale Dr.	\$105,000					
	6038 St. Claude Ave.	\$31,500					
	Closings from Previous Auctions						
	Property	Amount from Closing					
	Magnolia Marketplace	\$223,000					
	4877 Laurel St.	\$253,500					
	7811 Chef Menteur Hwy.	\$53,188					
	Properties with Sales Acts En Route						
	2552 St. Philip St.						
	801 Rosedale Dr.						
	6038 St. Claude Ave.						
	S. Front St.						
	Poland Ave. Stables						
		*Update					
	Responsible Party Determ	Issue Status ine a method to identify surplus properties					
	Real Estate & Records	and put them in the sales pipeline Open					

The Office of Real Estate and Records is currently vetting properties for an upcoming auction. These properties include several old firehouses that are expected to raise a substantial level of interest.

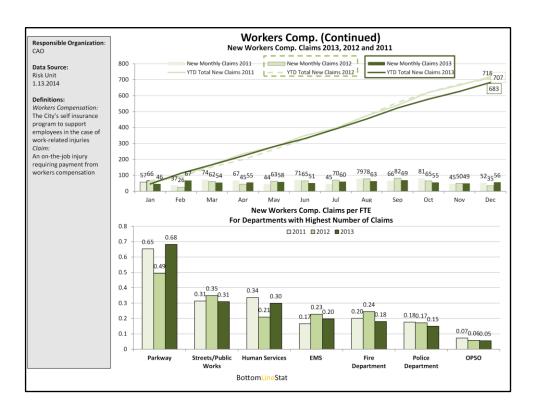


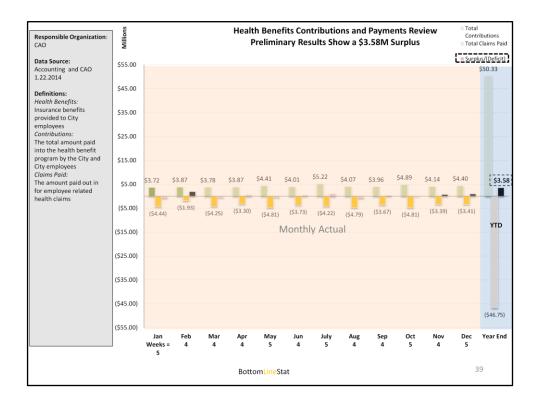
o		2013 Overtime by Department												
	General Fund Only													
Data Source:		January	February	March	April	May	June	July	August S	eptember	October	November	December	Grand Total
Data from ITI and summarized by OPA/	POLICE	\$524,405	\$2,721,263	\$281,906	\$257,356	\$453,146	\$438,316	\$440,456	\$467,434	\$493,496	\$400,285	\$548,218	\$369,355	\$7,395,63
	HEALTH	\$81,746	\$271,192	\$167,070	\$96,451	\$85,040	\$75,472	\$78,443	\$118,408	\$70,137	\$84,293	\$100,516	\$87,909	\$1,316,67
	FIRE	\$68,890	\$100,027	\$89,396	\$71,243	\$68,716	\$110,378	\$62,754	\$71,058	\$75,613	\$77,020	\$73,141	\$69,723	\$937,96
partment	PUBLIC WORKS	\$21,905	\$148,645	\$41,944	\$36,286	\$48,367	\$19,473	\$36,149	\$47,726	\$33,546	\$35,480	\$44,871	\$43,955	\$558,34
Finance	SANITATION	\$26,941	\$66,043	\$31,200	\$19,309	\$19,161	\$18,782	\$17,524	\$29,505	\$14,828	\$20,346	\$21,302	\$15,486	\$300,42
manee	HUMAN SERVICES	\$20,124	\$16,356	\$43,669	\$22,061	\$21,557	\$21,253	\$22,344	\$31,163	\$20,125	\$19,366	\$14,623	\$16,426	\$269,06
finitions:	PARKWAY & PARK COMMISSION	\$14,276	\$42,238	\$19,561	\$14,328	\$17,391	\$18,007	\$14,001	\$17,814	\$10,799	\$16,662	\$16,076	\$11,165	\$212,32
ertime:	PROPERTY MANAGEMENT	\$21,898	\$47,966	\$7,650	\$2,194	\$5,346	\$1,620	\$7,250	\$13,134	\$8,519	\$11,931	\$11,129	\$19,236	\$157,87
urs worked	MISCELLANEOUS	\$1,324	\$27,150	\$5,820	\$2,865	\$7,296	\$26,538	\$21,742	\$12,130	\$3,805	\$8,659	\$13,842	\$6,319	\$137,48
yond the	FINANCE	\$2,843	\$27,461	\$13,923	\$10,636	\$14,142	\$2,275	\$4,848	\$2,944	\$2,180	\$1,219	\$3,312	\$18,960	\$104,74
gularly	N O MOSQUITO CONTROL BRD.	\$1,279	\$1,234	\$6,085	\$10,586	\$13,755	\$16,545	\$11,105	\$15,904	\$1,762	\$5,746	\$9,305	\$5,566	\$98,87
eduled	CHIEF ADMINISTRATIVE OFFICE	\$5,909	\$30,155	\$5,474	\$3,455	\$2,081	\$2,645	\$1,711	\$3,476	\$1,452	\$5,193	\$1,544	\$4,609	\$67,70
ount	CORONER'S OFFICE	\$3,058	\$3,178	\$6,397	\$3,219	\$3,098	\$3,138	\$3,098	\$4,707	\$3,138	\$3,178	\$3,138	\$3,058	\$42,40
	SAFETY & PERMITS	\$423	\$6,949	\$3,774	\$1,527	\$198	\$217	\$113	\$498	\$437	\$723	\$154	\$6,149	\$21,16
	COUNCIL	\$528	\$379	\$635	\$448	\$722	\$178	\$163	\$445	\$89	\$281	\$549	\$486	\$4,90
	HISTORIC DIST LANDMARKS COMM.	\$305	\$280	\$1,030	\$519	\$239			\$73			\$10	\$82	\$2,53
	MAYOR		\$275	\$153	\$73						\$669			\$1,16
	OFFICE OF INSPECTOR GENERAL											\$332		\$33
	CLERK OF CRIMINAL DIST COURT	\$107												\$10
	Grand Total	\$795,964	\$3,510,790	\$725,685	\$552,555	\$760,256	\$754,838	\$721,702	\$836,420	\$739,926	\$691,052	\$862,061	\$678,484	\$11,629,73
	HISTORIC DIST LANDMARKS COMM. MAYOR OFFICE OF INSPECTOR GENERAL CLERK OF CRIMINAL DIST COURT	\$305	\$280 \$275	\$1,030 \$153	\$519 \$73	\$239			\$73	,	\$669	\$10	\$82	•

Overtime for 2013 was much lower than in past years. In particular, the fire department had a substantial decrease, working no non-mandatory overtime hours.



The worker's compensation deficit decreased substantially due to a transfer from the surplus in the Police Department's personnel budget.

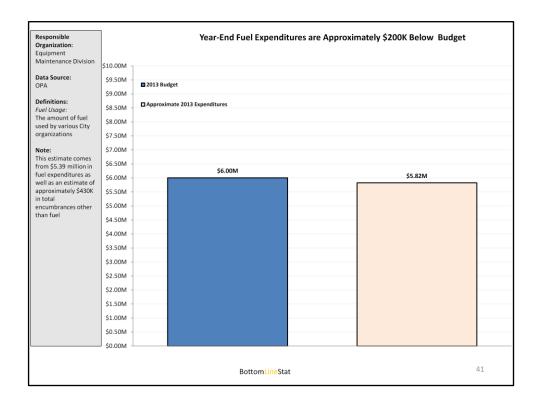




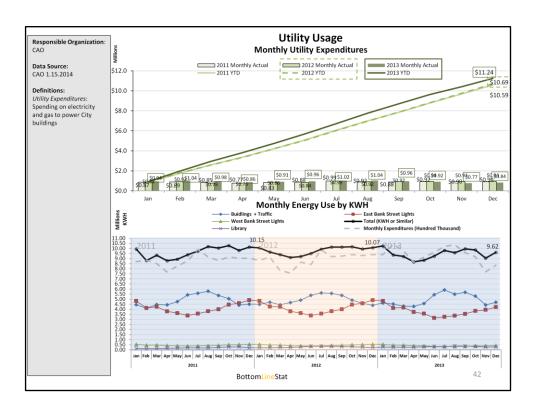
The projected surplus increased from \$2.69 million in the previous month.

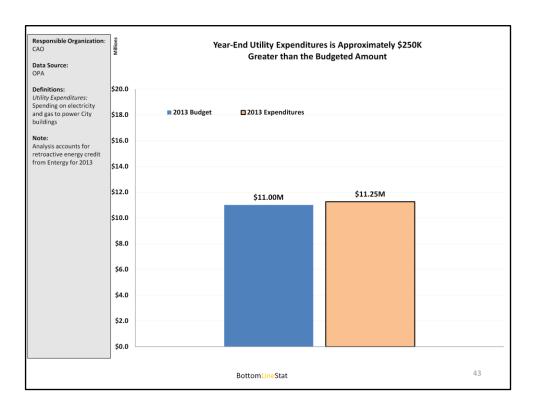
Fuel Usage (in Gallons)							
	2011 Vear-End	2012 Vear-End	2013 Vear-End	Change 2013/2012			
				-10 -5			
				1			
				-6			
		,	,-	5			
				-5			
				2			
	. ,	- ,	. ,	-1			
				10			
	,	,	,				
				-1			
				4			
COUNCIL				16			
				-6			
FIRST CITY COURT	5,077	4,839	5,624	16			
OFFICE OF EMERGENCY PREPAREDNESS	1,796	4,911	5,280	8			
LIBRARY	3,635	3,972	4,633	17			
All Other Departments (Less than 4,500 Gallons)	39,123	31,869	31,202	-2			
	1,909,415	1,788,310	1,676,366	-6			
	CORONER'S OFFICE FIRST CITY COURT OFFICE OF EMERGENCY PREPAREDNESS LIBRARY	POLICE	POLICE 1,078,748 985,054				

The Equipment Maintenance Division expects fuel usage to increase in 2014.



The surplus from the fuel budget will go to the Equipment Maintenance Division's repair budget.





Responsible Organization: CAO	Utility Usage (continued)									
Data Source:		2011	2012	2013	Change					
CAO 1.15.2014		Year-End	Year-End	Year-End	2013/2012					
Definitions: Utility Usage: The amount of electricity and gas used to power City	Street Lights	54,846,906	54,999,659	50,623,633	-89					
	All Others	22,051,625	21,447,257	20,868,087	-3'					
	1300 Perdido	9,117,782	9,688,385	9,727,565	0					
uildings	NORDC	4,510,874	5,000,461	6,801,417	36					
	Museum of Art	4,732,763	5,522,392	5,515,611	0					
	Criminal Sheriff	6,749,827	5,776,675	5,049,810	-13					
	Police	4,140,156	4,377,171	4,152,438	-5					
	Library	2,246,710	3,281,852	3,630,876	11					
	District Attorney	2,981,760	3,134,640	2,937,558	-6					
	Fire Department	2,926,956	2,785,698	2,731,731	-2					
	Traffic Signals	1,070,164	1,082,598	1,112,623	3'					
		115,375,523	117,096,788	113,151,349	-3					