BlightStat

City of New Orleans December 2, 2010

Agenda

- Welcome and Announcements
- Customer Service
- Inspections
- Hearings
- Abatement
- Disposition

Announcements

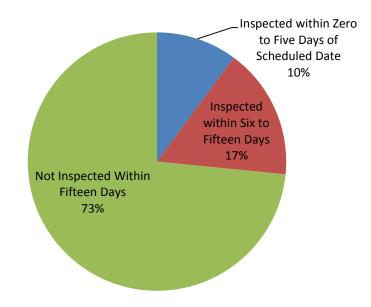
- "Fight Blight Day" December 11
- New format for collecting citizen input during BlightStat meetings: Index cards

Customer Service

Customer Service - Code Enforcement

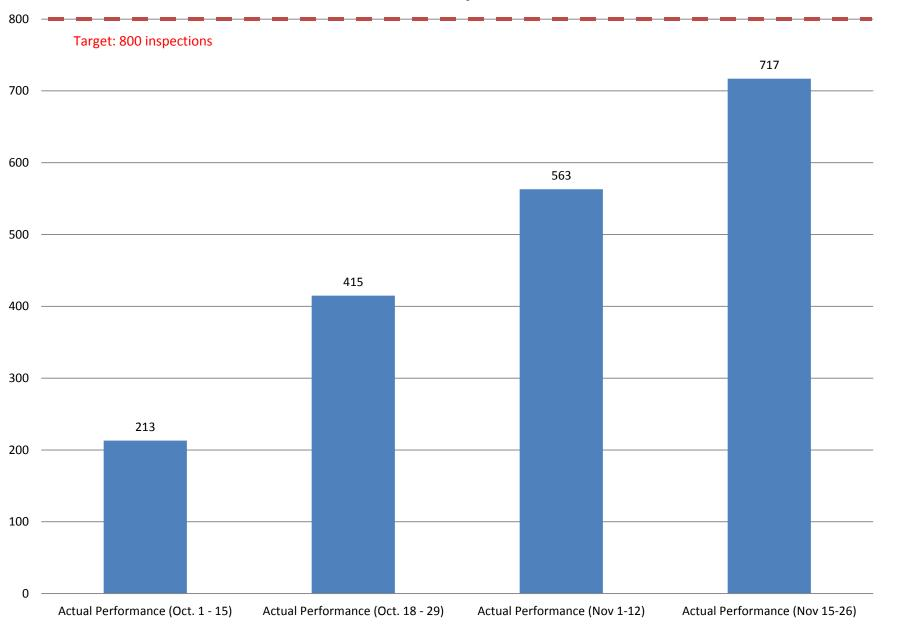
		Actual Performance (Oct. 18 - 29)		
Customer Service				
Calls Recieved for Blighted Property	444	270	655	303
Calls for New Properties Requiring Inspections	123	102	143	166

Response Times to Customer Complaints

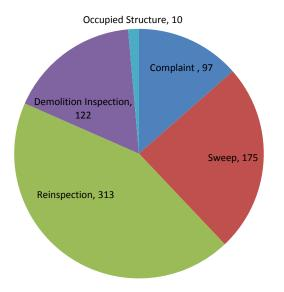


Inspections

Structure Inspections

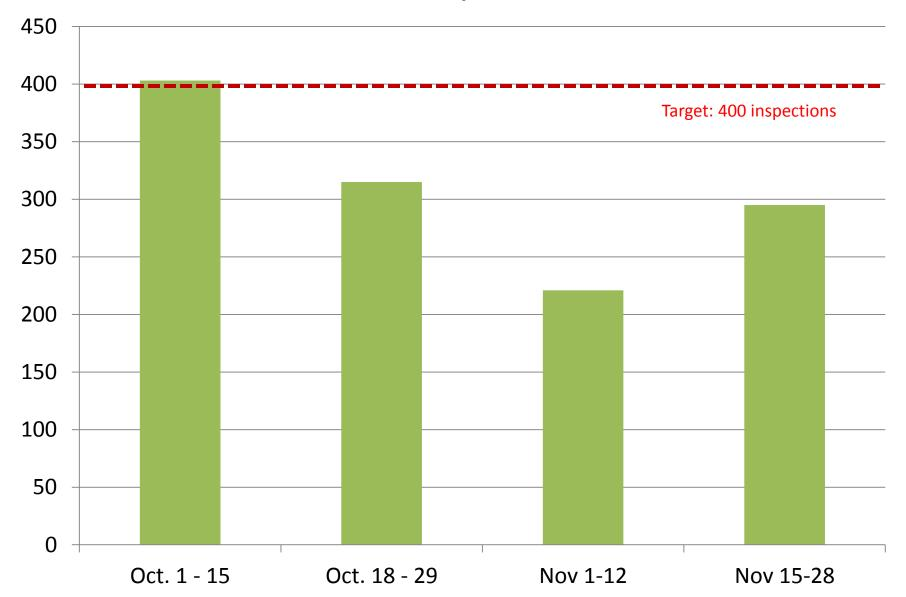


Structure Inspections by Type, November 15 - 26

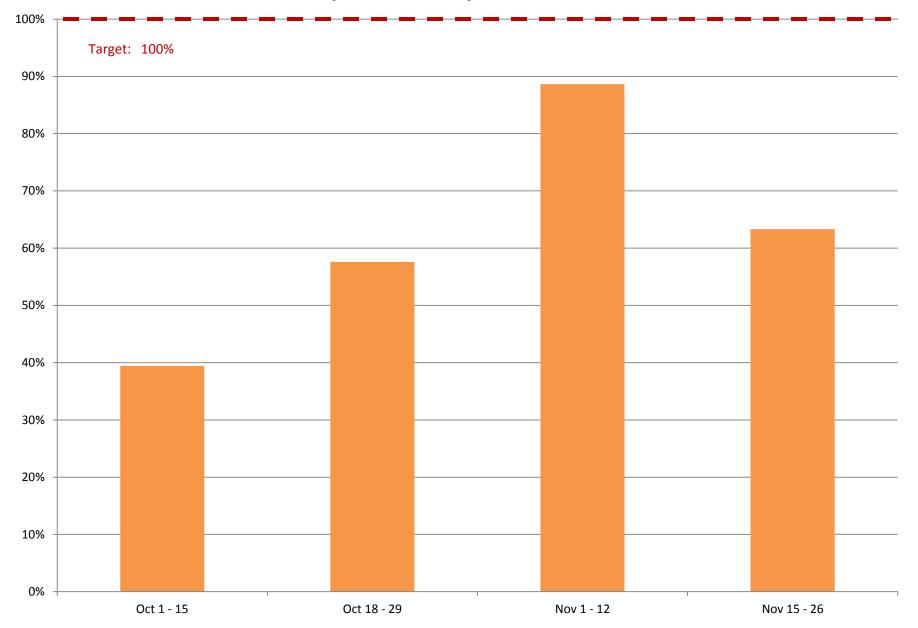


- Proportion of sweeps has increased by 3 percent from last reporting period
- Reinspections increased by 2 percent
- Complaints decreased by 11 percent

Lots Inspected

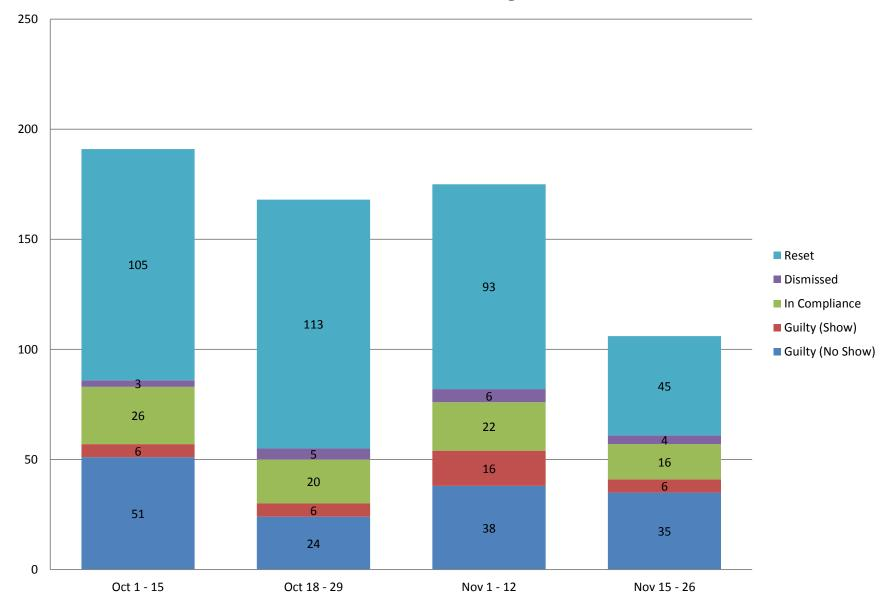


Inspections Completed in Accela

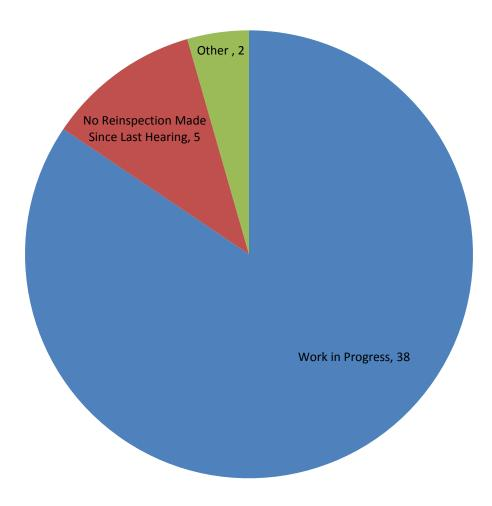


Hearings

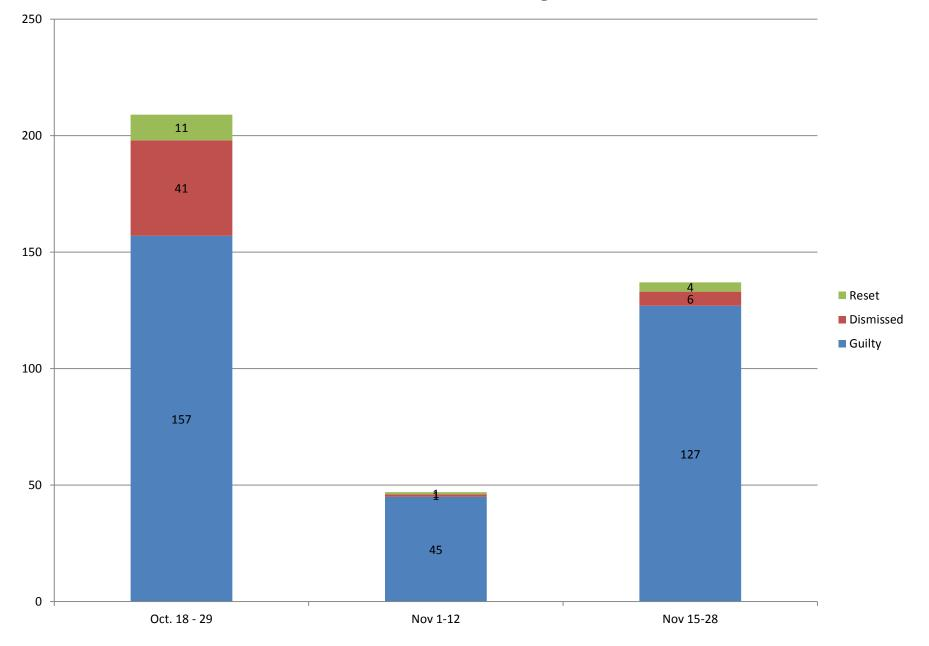
Code Enforcement Hearings and Results



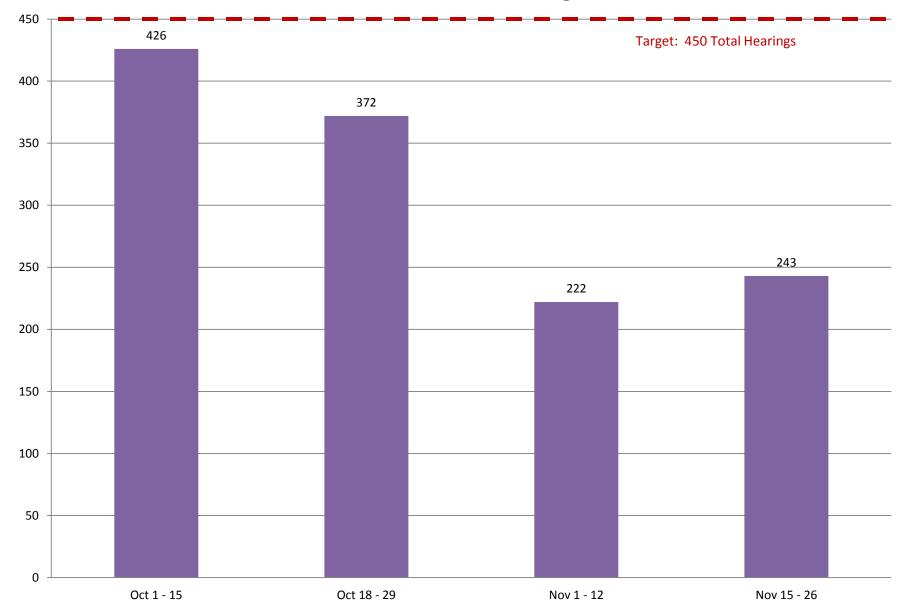
Resets by Type, Nov 15 – 26 Total Resets: 45



Environmental Health Hearings and Results



Total Combined Hearings



Abatement

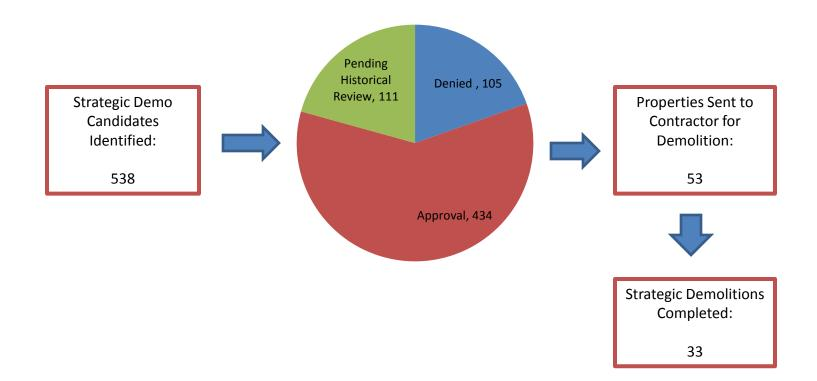
Abatement

	Target per 2 Week Period	Actual Performance (Oct. 1 - 15)	Actual Performance (Oct. 18 - 29)	Actual Performance (November 1 - 12)	Actual Performance (November 15 – 26)
Abatement					
Demolitions	50	24	12	6	46
Imminent Danger of Collapse		24	12	6	13
Strategic Demolition		0	0	0	33
Grass Cuttings	150	67	153	106	62
Illegal Dumping Sites Cleared		34	28	44	33
Tires Removed and Disposed		1101	647	300	456

FEMA Trailers

- FEMA trailers remaining
 - District A: 36
 - District B: 25
 - District C: 25
 - District D: 85
 - District E: 59

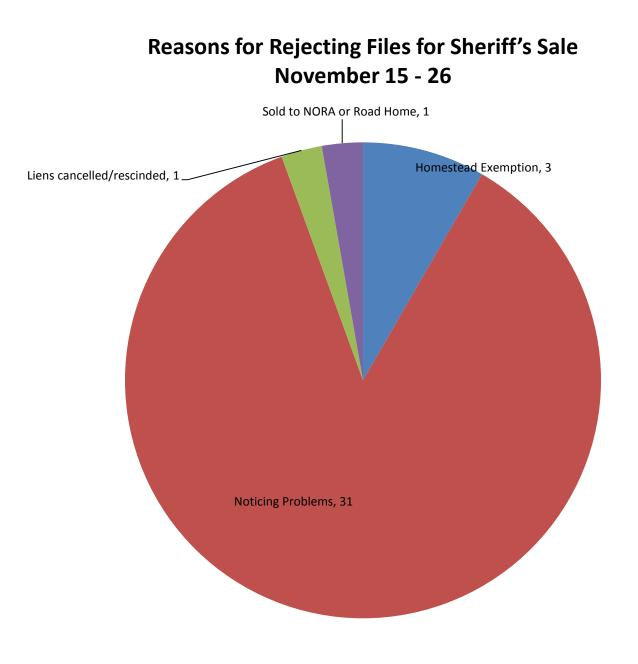
Strategic Demolition Status



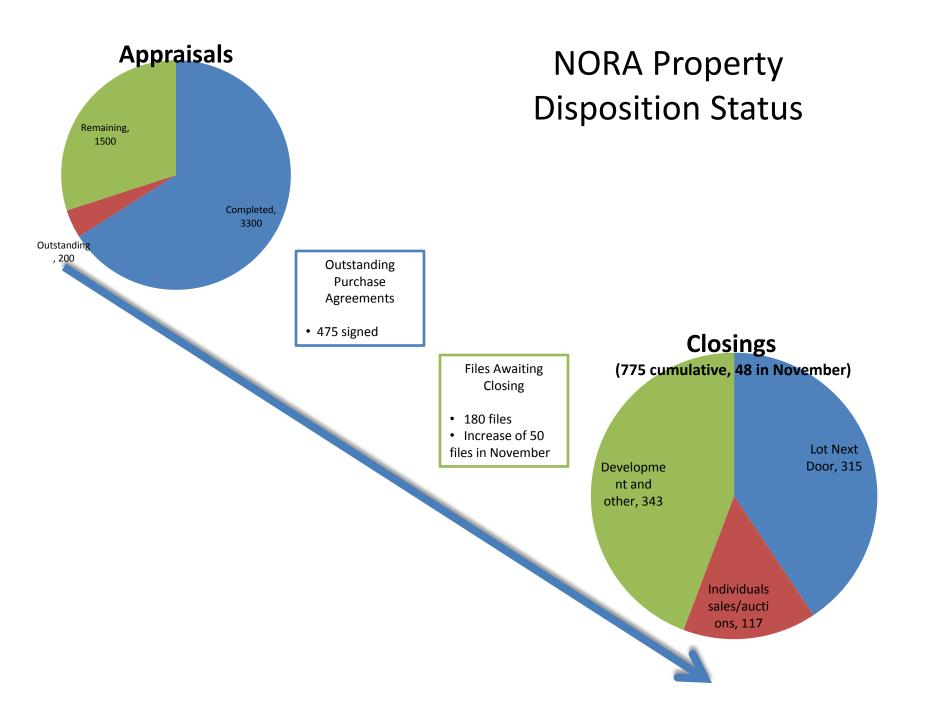
Disposition

Sheriff Sale Review

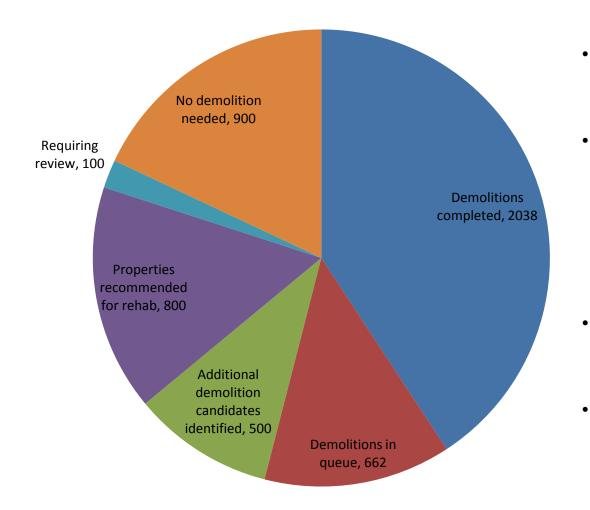
	Target per 2 Week Period	Actual Performance (Oct. 1 - 15)	Actual Performance (Oct. 18 - 29)	Actual Performance (Nov. 1 - 12)	Actual Performance (Nov. 15 – 26)	Variance from prior period	Variance from target
Sheriff Sales							
Files Reviewed	100	156	161	137	86	-37%	-14%
Files Rejected		131	61	24	36	50%	
Files Approved		5	16	12	11	-8%	
Files Moved to CDC		5	7	8	3		
Scheduled for Sheriff Sale	10	3	0				-70%
Files Awaiting Final Determination		20	84	101	39		



NORA



NORA Demolitions



- Demolitions include structures, slab removals, residual concrete, etc.
- NORA bases demolition recommendations on individuals site visits, assessment of structure, elevation of structure, impact of demolition on block character, neighborhood input, construction activity, purchaser input, and market vitality
- All demolition recommendations are subject to HDLC and NCDC jurisdiction as applicable
- Remaining 500-600 demolitions will be requested after LND process is completed

Development Outcomes

- Over 200 homes completed and lots incorporated including:
 - Make it Right homes in lower 9th Ward
 - Samaritans Purse in 8th and upper 9th Ward
 - Project Home Again in Gentilly
 - Pines Village in New Orleans East
- Over 200 properties with active work in progress
- Over 160 properties being maintained without active work
- 180 properties awaiting initial inspection
- To date approximately 35 properties that are not being appropriately developed or maintained (5%)

Forthcoming programs

- Live auction of limited number of mostly good condition rehabs in stable markets in beginning of 2011
- Phase 2 disposition program for certain areas of New Orleans East at end of first quarter 2011
- 95% completion of LND purchase agreements by end of second quarter 2011 (approximately 60% currently)
- All future programs are sensitive to external factors, such as:
 - Resolution to mortgage and conveyance IT crisis
 - Strength and size of local real estate market
 - Predictable, dependable housing subsidies
 - Attractive lending environments